CT030 - Tent 600x300cm

Artwork specifications:

- ✓ file format: TIFF, JPG, PDF, CDR, EPS, PSD, AI we recommend TIFF
- ✓ color mode: CMYK
- \checkmark the artwork should be build as one file, without bleed / trimming marks
- ✓ scale 1:1
- ✓ resolution: minimum 72 dpi we recommend 150 dpi
- \checkmark all Corel Draw files must have fonts converted to outlines.
- \checkmark we recommend using LZW compression when exporting TIFF files.

Product specifications:


✓ total graphic area: 2 x Canopy sides L: 298cm; H: 180cm + 2 x canopies L: 594cm; H: 180cm / 2 x Side flaps L: 298cm; H: 33cm + 2 x Side flaps L: 594cm; H: 33cm / Side panel L: 304cm; H: 204cm / Side panel L: 602cm; H: 204cm

Recommendations:

✓ Do not place important graphic elements (logo, texts, images, etc.) in the following areas:

Canopy Sides - 10-12 cm perimeter, **Side flaps** - 5-8 cm perimeter, **Side panels** - 8 cm (left-right) si 10 cm (up-down).


 \checkmark The graphic colors may slightly differ from the colors on your screen or on other print proofs, due to factors such as: type of the printed material, ink type, print technology, your screen calibration, etc. If in doubt, we recommend you to request a print proof, prior to placing an order.



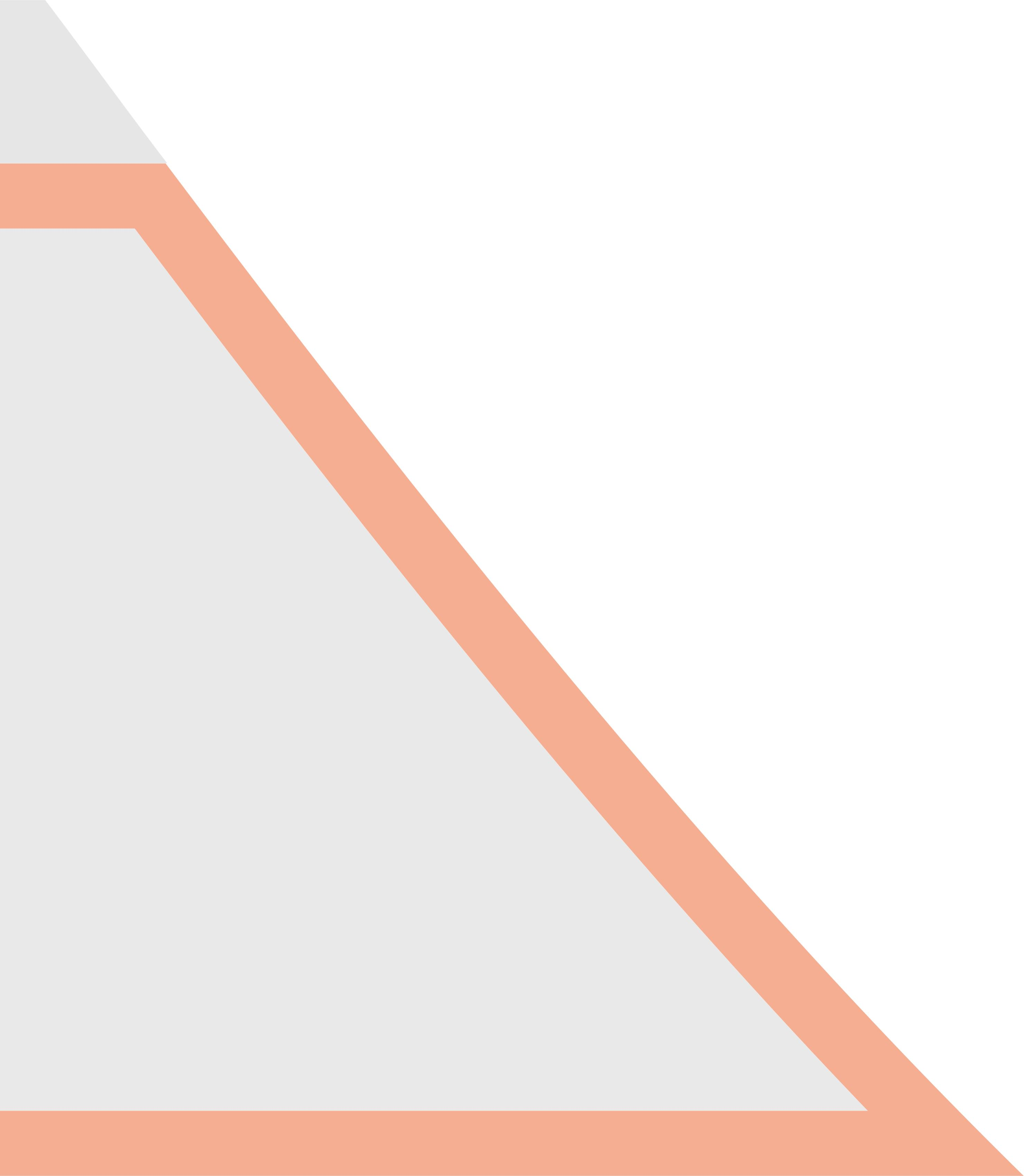
The pictures are for presentation only; your product might be slightly different!

Page 1

GRAPHIC SPECIFICATIONS




Total graphic area: (w) 5940 x (h) 1800 mm. Graphics will be designed at 1:2 scale at size 2970x900mm. Place the graphic elements (logo, texts, images, etc.) in the grey central area. Place only background in the red area, without important graphic elements.





Total graphic area: (w) 2980 x (h) 1800 mm. Place the graphic elements (logo, texts, images, etc.) in the grey central area. Place only background in the red area, without important graphic elements.



Total graphic area: (w) 5940 x (h) 330 mm. Graphics will be designed at 1:2 scale at size 2970x165mm. Place the graphic elements (logo, texts, images, etc.) in the grey central area. Place only background in the red area, without important graphic elements.



Total graphic area: (w) 2980 x (h) 330 mm. Place the graphic elements (logo, texts, images, etc.) in the grey central area. Place only background in the red area, without important graphic elements.

Total graphic area: (w) 6020 x (h) 2040 mm. Graphics will be designed at 1:2 scale at size 3010x1020mm. Place the graphic elements (logo, texts, images, etc.) in the grey central area. Place only background in the red area, without important graphic elements.

Total graphic area: (w) 3040 x (h) 2040 mm. Place the graphic elements (logo, texts, images, etc.) in the grey central area. Place only background in the red area, without important graphic elements.